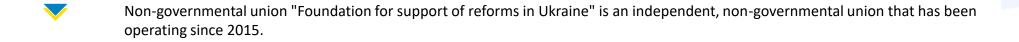


FOUNDATION FOR SUPPORT OF REFORMS IN UKRAINE

NON-GOVERNMENTAL UNION "FOUNDATION FOR SUPPORT OF REFORMS IN UKRAINE"



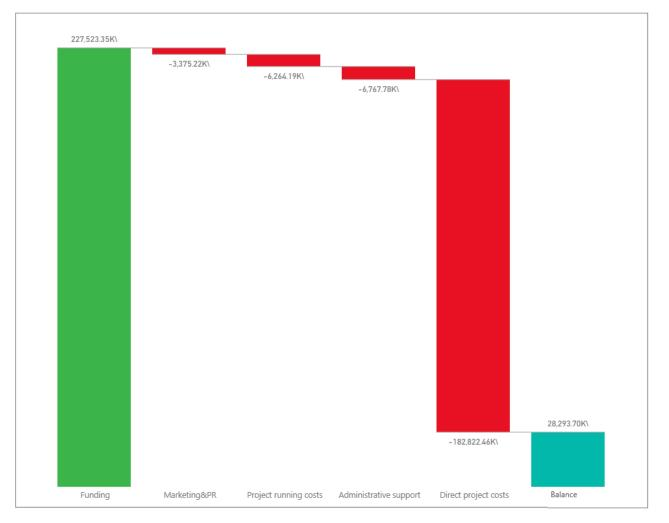
- The Foundation was founded at the discretion of the National Reforms Council jointly with the European Bank for Reconstruction and Development, at support of International Renaissance Foundation. "Foundation for support of reforms in Ukraine" foundation was stipulated in a panel session of the National Reforms Council through the President of Ukraine and the other members of NRC.
- Our objective and primary goal is to promote the development of Ukraine and improve the material well-being of its citizens by supporting the development and implementation of reforms in Ukraine.

 The organization is financially backed by the international funders and separate Ukrainian and foreign organizations and citizens. All

launched initiatives and implemented projects will be published in the Foundation annual reports and brief graphical reports in the course of the year.

- The Governing bodies of the "Foundation for support of reforms in Ukraine" is the Meeting (the supreme governing body),
 Supervisory Board (supervisory body concerning statutory and financial activities and Fund assets permitted use) and the Executive Director.
 - The Executive Director of the Non-governmental union "Foundation for support of reforms in Ukraine" is Yurii Shkil.





Funding/Costs 2018 Total

Category	Amount, in thousand UAH		%
Contributions	227,523.35		
Expenditures	199,229.65	:	
Direct project costs	182,822.46		91.76 %
Administrative support	6,767.78		3.40 %
Project running costs	6,264.19		3.14 %
Marketing & PR	3,375.22		1.70%
Balance	28,293.70		



Funding contributions by Donors



Donor	Funding, in thousand UAH	% of funding
EBRD	128,088.58	56.30 %
Agriteam Ca	46,921.15	20.62 %
Multi-Donor	18,742.82	8.24 %
WNISEF	18,015.54	7.92 %
GIZ	6,481.22	2.85 %
UK Embassy	6,054.76	2.66 %
Norway Embassy	2,205.74	0.97 %
British Ukrainian Chamber of Commerce	441.01	0.19 %
GFA Consulting Group GmbH INSTITUTE FOR	360.61	0.16 %
WAR + PEACE REPORTING	211.92	0.09 %



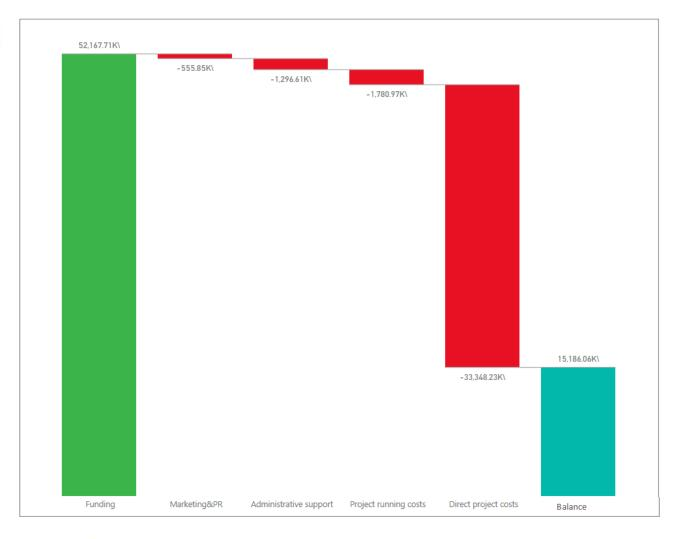
Funding contributions by Projects



	Funding,	%
Project	in thousand	of
	UAH	funding
EPO	52,167.71	22.93 %
RST	51,219.62	22.51 %
PRSM	42,697.57	18.77 %
RDO	23,754.43	10.44 %
Promotion of Ukraine	16,606.30	7.3 %
FSR PMO	14,068.48	6.18 %
IPO	10,353.78	4.55 %
CD of the ED&TR	6,099.58	2.68 %
PMO MoD	6,054.76	2.66 %
Miscellaneous projects support	2,136.53	0.94 %
MIU	388.27	0.17 %
RCP in Ukraine	381.64	0.17 %
EU-UA Association Agreement	360.61	0.16 %
Power of opportunity	304.06	0.13 %
KMDA	289.26	0.13 %
Entrepreneur in Residence	243.08	0.11 %
ProZorro.Sale	211.92	0.09 %
EPA	185.76	0.08 %



Export promotion office (EPO)









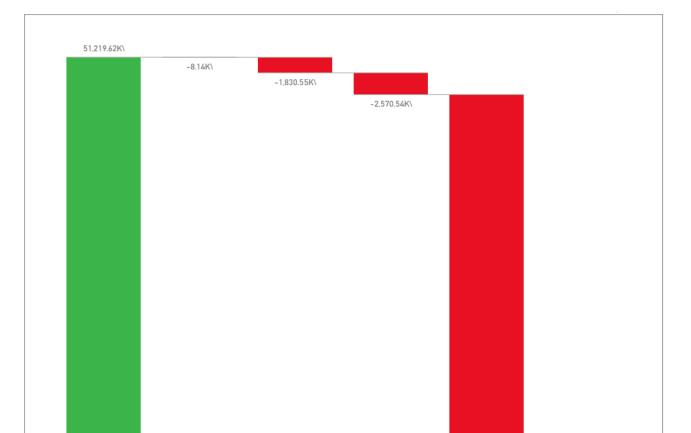




Category	Amount, in thousand UAH		%
Contributions	52,167.71		
Expenditures	36,981.65	:	
Direct project costs	33,348.23		90.18 %
Project running costs	1,780.97		4.81 %
Administrative support	1,296.61		3.51 %
Marketing & PR	555.85		1.50 %
Balance	15,186.06		

Project managers: 27

Support for institutions under the reform support architecture for Ukraine – Reform Support Teams(RST)



Project running costs Administrative support



Category	Amount, in thousand UAH	%
Contributions	51,219.62	
Expenditures	46,997.55	:
Direct project costs	42,588.33	90.62 %
Administrative support	2,570.54	5.47 %
Project running costs	1,830.55	3.89 %
Marketing & PR	8.14	0.02 %
Balance	4,222.07	

Project managers: 108

4,222.07K\

Balance

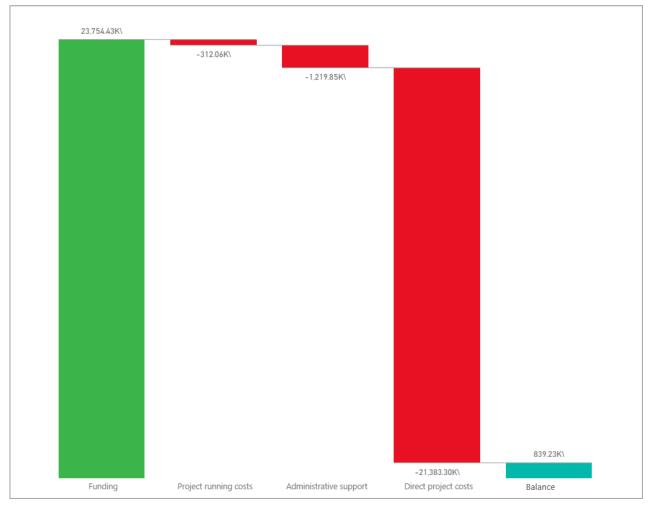
-42,588.33K\



Marketing&PR

Funding

Support for institutions under the reform support architecture for Ukraine – Reforms Delivery Office(RDO)



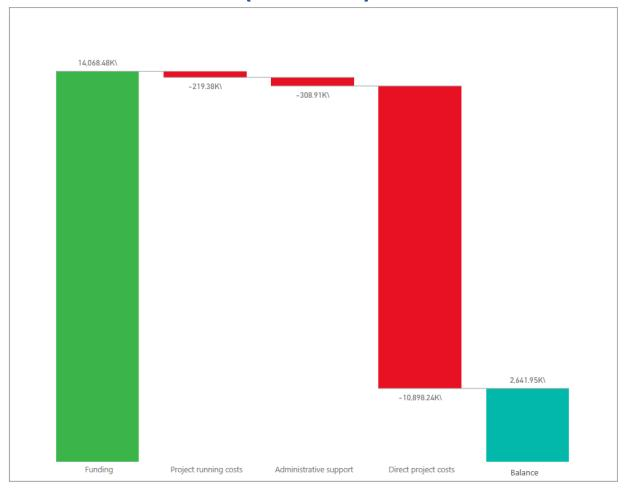


Category	Amount, in thousand UAH		%
Contributions	23,754.43		
Expenditures	22,915.20	:	
Direct project costs	21,383.30		93.31 %
Administrative support	1,219.85		5.32 %
Project running costs	312.06		1.36 %
Balance	839.23		

Project managers: 27



Project Management Offices for Financial Sector Reform in Ukraine (FSR PMO)



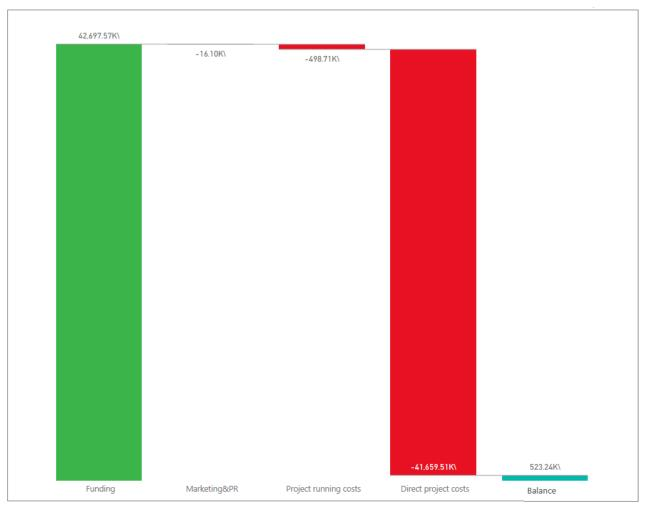


Category	Amount, in thousand UAH	%
Contributions	14,068.48	
Expenditures	11,426.53	:
Direct project costs	10,898.24	95.38 %
Administrative support	308.91	2.70 %
Project running costs	219.38	1.92 %
Balance	2,641.95	

Project managers: 20



Professionals for reform support mechanism (PRSM)



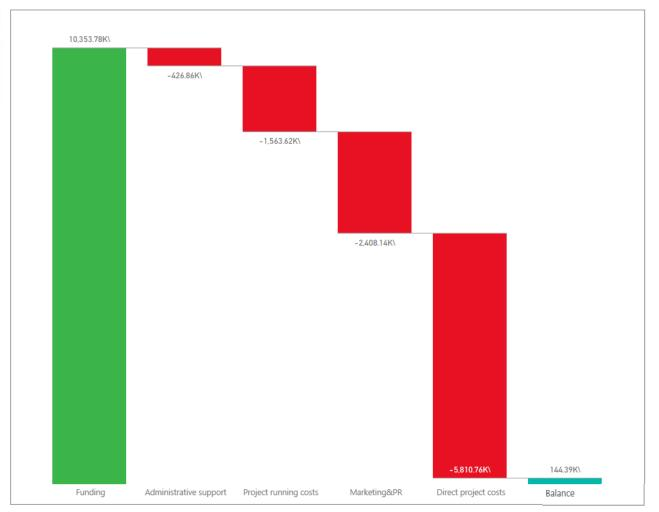


Category	Amount, in thousand UAH		%
Contributions	42,697.57		
Expenditures	42,174.33	:	
Direct project costs	41,659.51		98.78 %
Project running costs	498.71		1.18 %
Marketing & PR	16.10		0.04 %
Balance	523.24		



Project managers: 134

Investment promotion office (IPO)



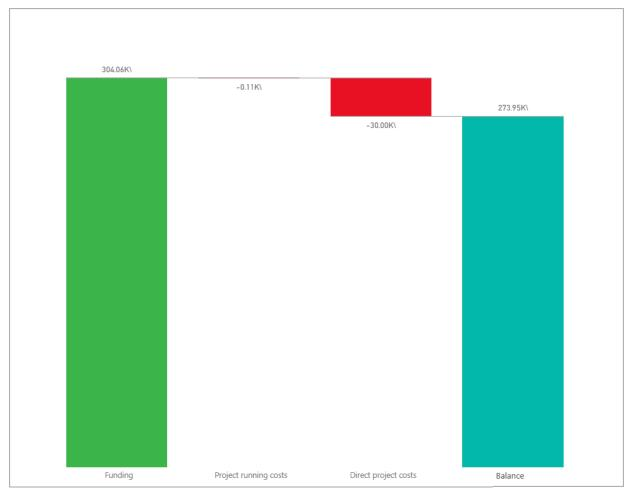


Category	Amount, in thousand UAH	%
Contributions	10,353.78	
Expenditures	10,209.39	:
Direct project costs	5,810.76	56.92 %
Marketing & PR	2,408.14	23.59 %
Project running cost	1,563.62	15.32 %
Administrative support	426.86	4.18 %
Balance	144.39	

Project managers: 20



Power of opportunity



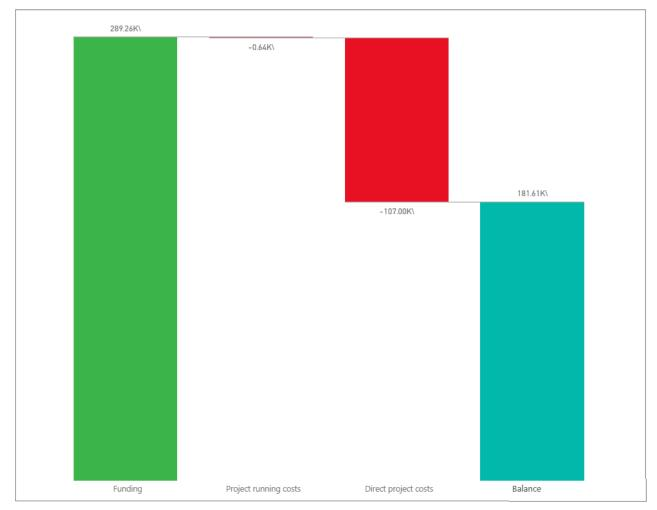


Category	Amount, in thousand UAH		%
Contributions	304.06		
Expenditures	30.11	:	
Direct project costs	30.00		99.63 %
Project running cost	0.11		0.37 %
Balance	273.95		

Project managers: 0



Correction, Update and Verification of Kyiv Advertising Fixture Location Data (KMDA)



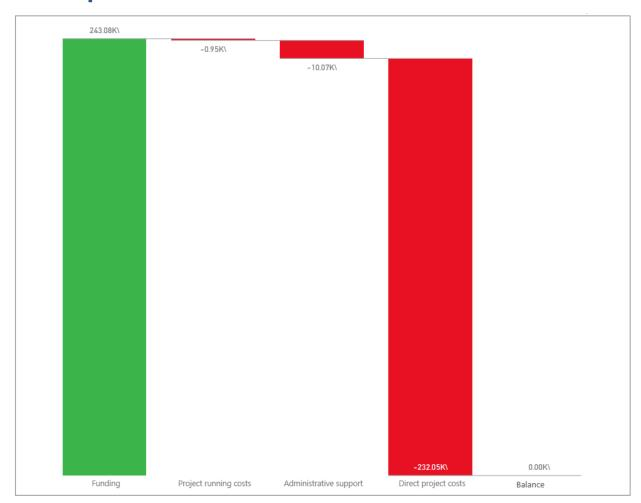


Category	Amount, in thousand UAH		%
Contributions	289.26		
Expenditures	107.65	:	
Direct project costs	107.00		99.40 %
Project running cost	0.64		0.60 %
Balance	181.61		

Project managers: 0



Entrepreneur in Residence



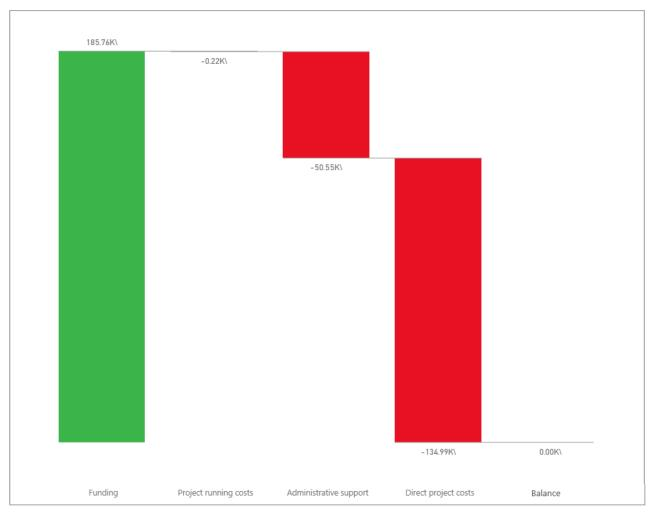


Category	Amount, in thousand UAH		%
Contributions	243.08		
Expenditures	243.08	:	
Direct project costs	232.05		95,46%
Administrative support	10.07		4,14%
Project running cost	0.95		0,39%
Balance	0.00		

Project managers: 0



National Export Promotion Policy Development and Implementation Assistance (EPA)



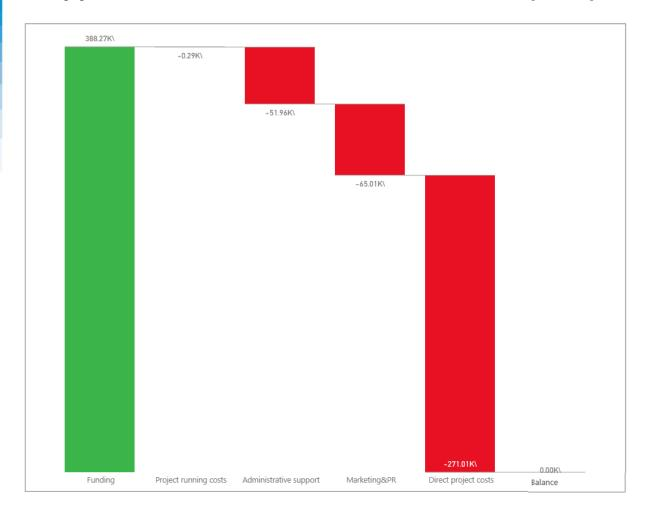


Category	Amount, in thousand UAH	%
Contributions	185.76	
Expenditures	185.76	:
Direct project costs	134.99	72.67 %
Administrative support	50.55	27.21 %
Project running cost	0.22	0.12 %
Balance	0.00	

Project managers: 3



Support to infrastructure sector reforms (MIU)



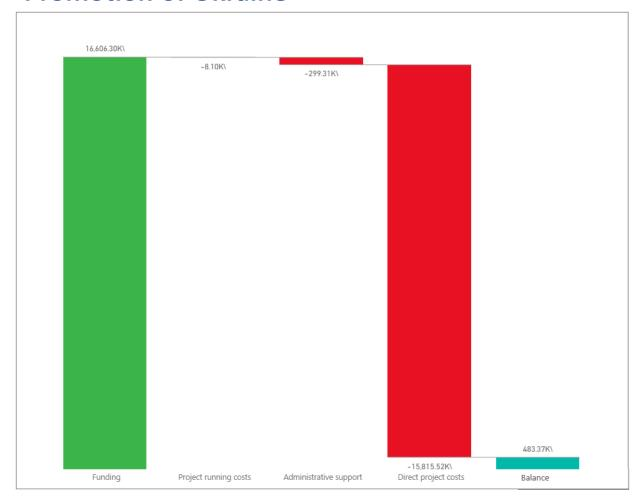


Category	Amount, in thousand UAH	%
Contributions	388.27	
Expenditures	388.27	:
Direct project costs	271.01	69.80 %
Marketing & PR	65.01	16.74 %
Administrative support	51.96	13.38 %
Project running cost	0.29	0.07 %
Balance	0.00	

Project managers: 5



Promotion of Ukraine





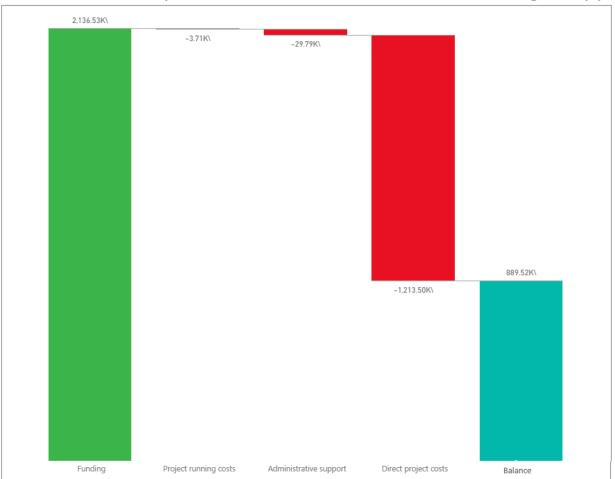
Category	Amount, in thousand UAH		%
Contributions	16,606.30		
Expenditures	16,122.93	:	
Direct project costs	15,815.52		98.09 %
Administrative support	299.31		1.86 %
Project running cost	8.10		0.05 %
Balance	483.37		

Project managers: 0



Miscellaneous projects support:

International Mayors' Summit 2018, Medical reform legal support



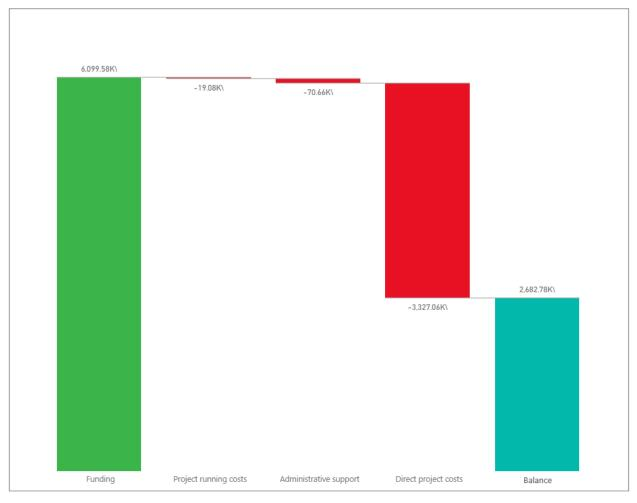


Category	Amount, in thousand UAH		%
Contributions	2,136.53		
Expenditures	1,247.01	:	
Direct project costs	1,213.50		97.31 %
Administrative support	29.79		2.39 %
Project running cost	3.71		0.30 %
Balance	889.52		

Project managers: 0



Capacity development of the Export development department and Technical regulation (CD of the ED&TR)



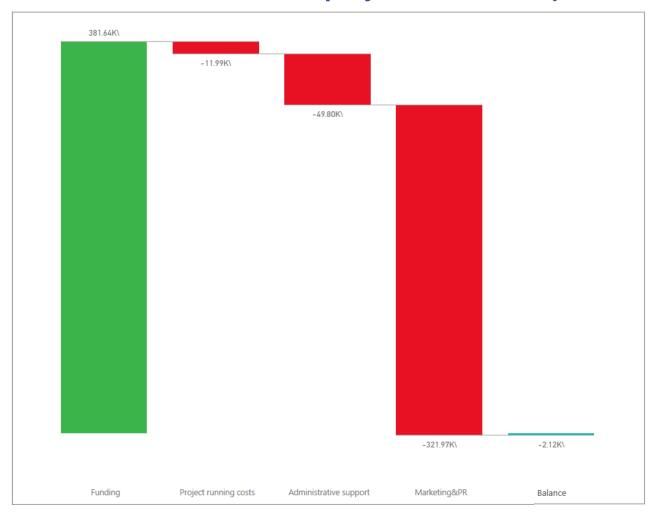


Category	Amount, in thousand UAH	%
Contributions	6,099.58	
Expenditures	3,416.80	:
Direct project costs	3,327.06	97.37 %
Administrative support	70.66	2.07 %
Project running cost	19.08	0.56 %
Balance	2,682.78	

Project managers: 6



Reforms communication project in Ukraine (RCP in Ukraine)



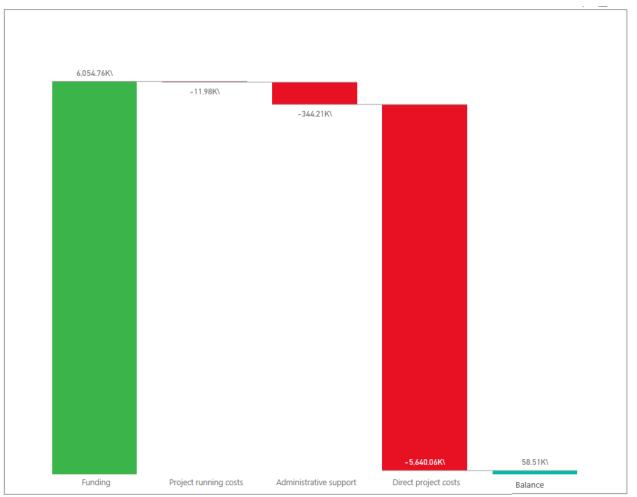


Category	Amount, in thousand UAH		%
Contributions	381.64		
Expenditures	383.76	:	
Marketing & PR	321.97		83.90 %
Administrative support	49.80		12.98 %
Project running cost	11.99		3.12 %
Balance	-2.12		

Project managers: 0



Reform Project Office for the Ministry of Defense (PMO MoD)



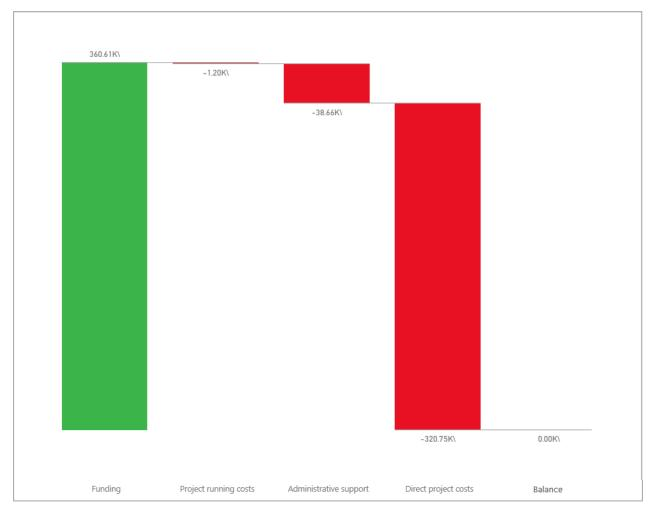


Category	Amount, in thousand UAH		%
Contributions	6,054.76		
Expenditures	5,996.25	:	
Direct project costs	5,640.06		94.06 %
Administrative suppor	t 344.21		5.74 %
Project running cost	11.98		0.20 %
Balance	58.51		

Project managers: 16



Support to the Implementation of the European Union – Ukraine Association Agreement" Project (EU-UA Association Agreement)



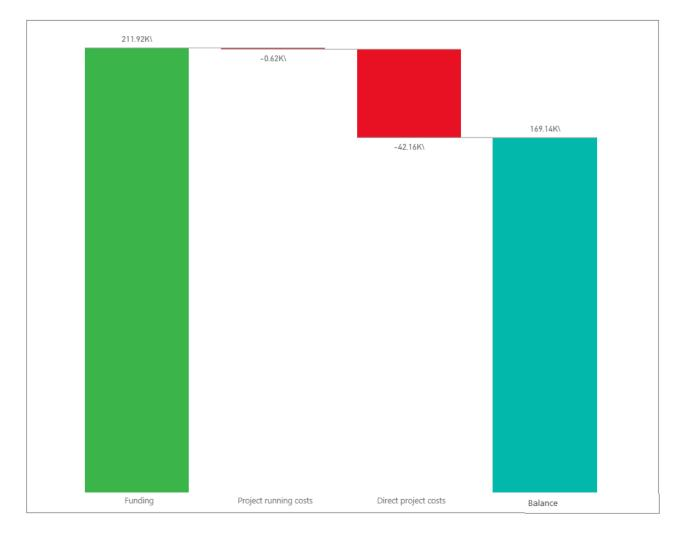


Category	Amount, in thousand UAH	%
Contributions	360.61	
Expenditures	360.61	:
Direct project costs	320.75	88.95 %
Administrative support	38.66	10.72 %
Project running cost	1.20	0.33 %
Balance	0.00	

Project managers: 0



ProZorro Sale







Category	Amount, in thousand UAH		%
Contributions	211.92		
Expenditures	42.78	:	
Direct project costs	42.16		98.55 %
Project running cost	0.62		1.45 %
Balance	169.14		

Project managers: 1





